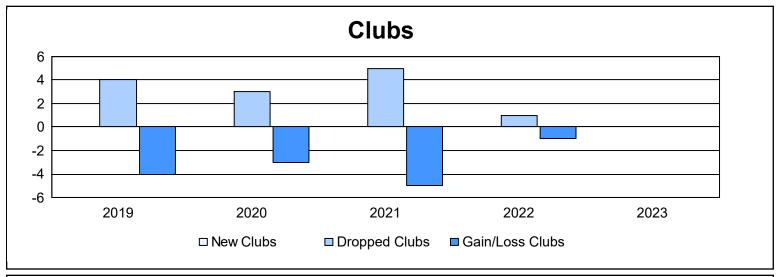
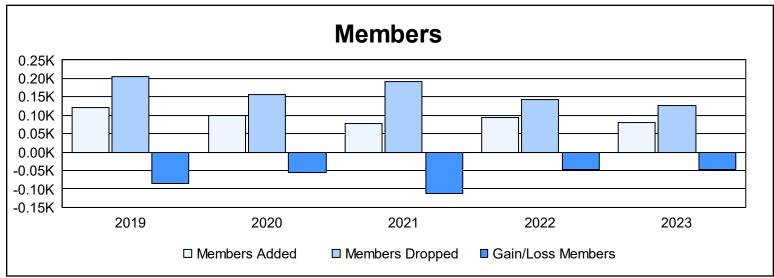
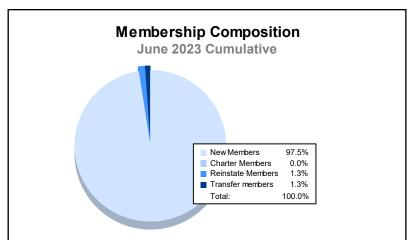
District 3 E

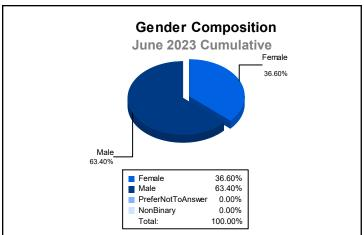
As of June 2023 Cumulative

Year	New Clubs	Dropped Clubs	Gain/ Loss Clubs	New Members	Charter Members	Reinstate Members	Transfer Members	Total Member Added	Total Members Dropped	Gain/ Loss Members
2018-2019	0	4	-4	100	0	9	13	122	206	-84
2019-2020	0	3	-3	52	1	19	28	100	155	-55
2020-2021	0	5	-5	71	4	1	2	78	191	-113
2021-2022	0	1	-1	82	0	9	4	95	143	-48
2022-2023	0	0	0	78	0	1	1	80	126	-46
Average	0	3	-3	77	1	8	10	95	164	-69









MBR0065 Page 2 of 2 5/10/2024 0:28:30PM